

Mackay QLD Professional

Race 2: LADBROKES PUNTER ASSIST Class 6 Plate - 1100m

21 February 2025 - 14:12



Track Rating: Good 4, Weather: Fine, Rail Position: True

Section Field Times							1000m 0:56.15 (0:11.76)	800m 0:44.39 (0:10.95)	600m 0:33.44 (0:11.17)	400m 0:22.27 (0:11.00)	200m 0:11.27 (0:11.27)		Last 600m 0:33.44	
Rank	TAB	3 Horse/Jockey	Barrier	Top Speed [km/h]	Fastest Section							Margin		Distance Travelled [m]
1	5	CHERRY ROSE	2	67.3	0:08.08	1:04.23 [1]	0:56.15 [1]	0:44.39 [2]	0:33.39 [2]	0:22.17 [2]	0:11.26 [2]	1:04.23	0:33.39	
		Justin Stanley		400m	Overall	(0:08.08)	(0:11.76)	(0:11.00)	(0:11.22)	(0:10.91)	(0:11.26)			
2	4	JUST SUPER	4	66.8	0:08.40	1:04.69 [2]	0:56.29 [4]	0:44.85 [1]	0:33.90 [1]	0:22.73 [1]	0:11.73 [1]	2.71L	0:33.90	-1
		Ashley Butler		800m	Overall	(0:08.40)	(0:11.44)	(0:10.95)	(0:11.17)	(0:11.00)	(0:11.73)			
3	2	ANDY	1	67.4	0:08.33	1:04.83 [3]	0:56.50 [3]	0:44.60 [4]	0:33.61 [3]	0:22.54 [3]	0:11.60 [3]	3.5L	0:33.61	-1
		Tahlia Fenlon		400m	Overall	(0:08.33)	(0:11.90)	(0:10.99)	(0:11.07)	(0:10.94)	(0:11.60)			
4	6	KOITAKI SUNDAY	3	66.3	0:08.32	1:06.30 [4]	0:57.98 [2]	0:46.26 [3]	0:35.07 [4]	0:23.79 [4]	0:12.37 [4]	12.17L	0:35.07	+2
		Georgina Cartwright		600m	Overall	(0:08.32)	(0:11.72)	(0:11.19)	(0:11.28)	(0:11.42)	(0:12.37)			

Scratched: Barney Rabble (#3), Queenslander (#7), Desert Koby (#1)



Page 1/5

No data available

NA



Horse/Jockey Name Cherry Rose Final Rank 1 Fastest Section Time (Section) 0:08.08 (Overall) Top Speed [km/h] (Section) 67.3 (400m) Race State Finished



Mackay QLD Professional

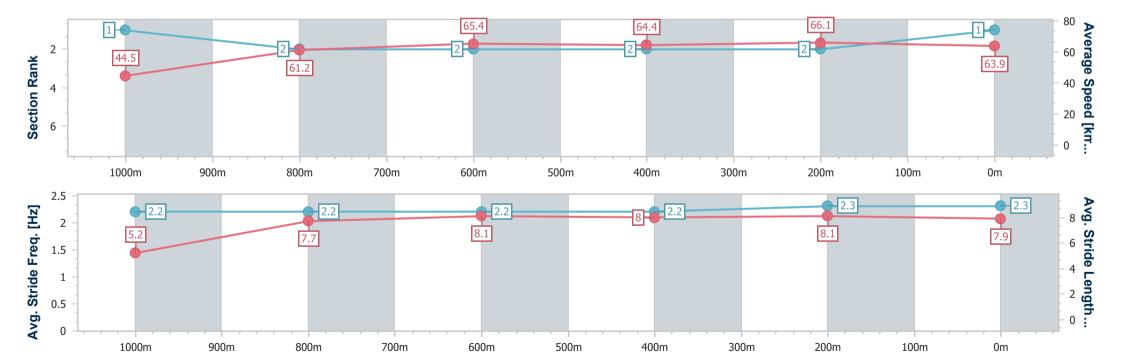
Race 2: LADBROKES PUNTER ASSIST Class 6 Plate - 1100m



21 February 2025 - 14:12

Track Rating: Good 4, Weather: Fine, Rail Position: True

Section	Overall	1000m	800m	600m	400m	200m
Section Times	1:04.23 [1] (0:08.08)	0:56.15 [1] (0:11.76)	0:44.39 [2] (0:11.00)	0:33.39 [2] (0:11.22)	0:22.17 [2] (0:10.91)	0:11.26 [2] (0:11.26)
Average Speed [km/h]	44.5	61.2	65.4	64.4	66.1	63.9
Top Speed [km/h]	58.2	65.0	66.1	65.3	67.3	67.1
Avg. Dist. to Rail [m]	2.3	0.2	0.3	0.6	2.4	3.5
Avg. Stride Freq. [Hz]	2.2	2.2	2.2	2.2	2.3	2.3
Avg. Stride Length [m]	5.2	7.7	8.1	8.0	8.1	7.9



Report Created: Fri 21 February 2025 14:58 GMT+10

[] Ranking at each section and finish

-:--- No data available at this section





Horse/Jockey Name Final Rank 2 Fastest Section Time (Section) Top Speed [km/h] (Section) Race State Just Super 0:08.40 (Overall) 66.8 (800m) Finished



Mackay QLD Professional

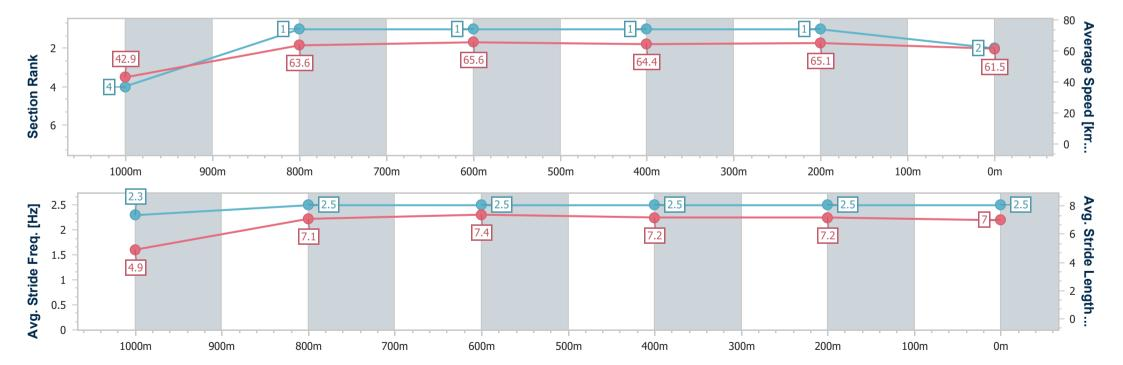
Race 2: LADBROKES PUNTER ASSIST Class 6 Plate - 1100m



21 February 2025 - 14:12

Track Rating: Good 4, Weather: Fine, Rail Position: True

Section	Overall	1000m	800m	600m	400m	200m
Section	Overall	1000111	000111	000111	400111	200111
Section Times	1:04.69 [2] (0:08.40)	0:56.29 [4] (0:11.44)	0:44.85 [1] (0:10.95)	0:33.90 [1] (0:11.17)	0:22.73 [1] (0:11.00)	0:11.73 [1] (0:11.73)
Average Speed [km/h]	42.9	63.6	65.6	64.4	65.1	61.5
Top Speed [km/h]	58.8	65.4	66.8	65.7	66.4	64.7
Avg. Dist. to Rail [m]	4.4	2.3	1.0	0.4	1.2	0.6
Avg. Stride Freq. [Hz]	2.3	2.5	2.5	2.5	2.5	2.5
Avg. Stride Length [m]	4.9	7.1	7.4	7.2	7.2	7.0



Report Created: Fri 21 February 2025 14:58 GMT+10

[] Ranking at each section and finish

-:--- No data available at this section





Horse/Jockey Name Andy Final Rank 3 Fastest Section Time (Section) Top Speed [km/h] (Section) Race State Andy 67.4 (400m) Finished



Mackay QLD Professional

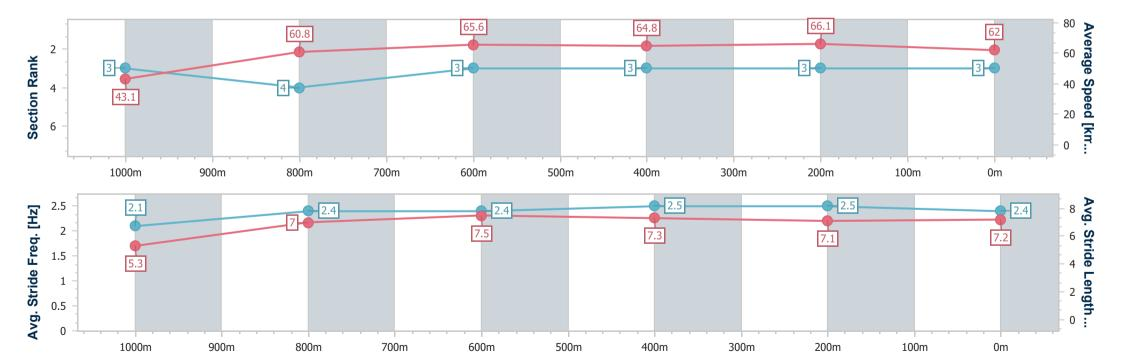
Race 2: LADBROKES PUNTER ASSIST Class 6 Plate - 1100m



21 February 2025 - 14:12

Track Rating: Good 4, Weather: Fine, Rail Position: True

Section	Overall	1000m	800m	600m	400m	200m
Section Times	1:04.83 [3] (0:08.33)	0:56.50 [3] (0:11.90)	0:44.60 [4] (0:10.99)	0:33.61 [3] (0:11.07)	0:22.54 [3] (0:10.94)	0:11.60 [3] (0:11.60)
Average Speed [km/h]	43.1	60.8	65.6	64.8	66.1	62.0
Top Speed [km/h]	56.4	64.8	66.1	65.7	67.4	65.8
Avg. Dist. to Rail [m]	1.3	1.2	0.6	0.6	2.1	3.8
Avg. Stride Freq. [Hz]	2.1	2.4	2.4	2.5	2.5	2.4
Avg. Stride Length [m]	5.3	7.0	7.5	7.3	7.1	7.2



Report Created: Fri 21 February 2025 14:58 GMT+10

[] Ranking at each section and finish

-:--- No data available at this section







Mackay QLD Professional

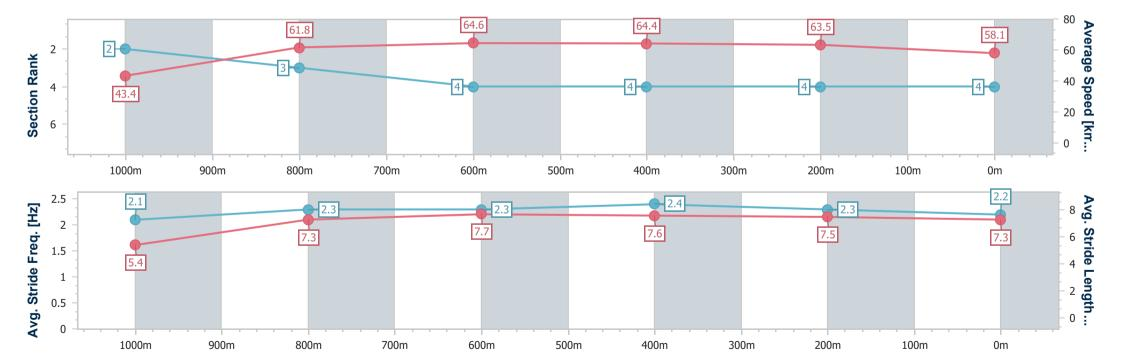
Race 2: LADBROKES PUNTER ASSIST Class 6 Plate - 1100m



21 February 2025 - 14:12

Track Rating: Good 4, Weather: Fine, Rail Position: True

Section	Overall	1000m	800m	600m	400m	200m
Section Times	1:06.30 [4] (0:08.32)	0:57.98 [2] (0:11.72)	0:46.26 [3] (0:11.19)	0:35.07 [4] (0:11.28)	0:23.79 [4] (0:11.42)	0:12.37 [4] (0:12.37)
Average Speed [km/h]	43.4	61.8	64.6	64.4	63.5	58.1
Top Speed [km/h]	59.1	62.6	65.9	66.3	64.2	62.3
Avg. Dist. to Rail [m]	3.5	1.0	1.5	1.5	1.9	1.5
Avg. Stride Freq. [Hz]	2.1	2.3	2.3	2.4	2.3	2.2
Avg. Stride Length [m]	5.4	7.3	7.7	7.6	7.5	7.3



Report Created: Fri 21 February 2025 14:58 GMT+10

[] Ranking at each section and finish

-:--- No data available at this section

