

Ipswich QLD Professional Race 9: SEVEN FAMILY RACEDAY 6 MAY BENCHMARK 65 Handicap -1200m 24 April 2024 - 16:39



Track Rating: Heavy 9, Weather: Fine, Rail Position: +6m

Section Field		5				Overall 1:12.58 (0:13.41)	1000m 0:59.17 (0:10.83)	800m 0:48.34 (0:11.35)	600m 0:36.99 (0:11.90)	400m 0:25.09 (0:12.25)	200m 0:12.84 (0:12.84)		Last 600m 0:36.99	
Rank	TAE	Horse/Jockey	Barrier	Top Speed [km/h]	Fastest Section							Margin		Distance Travelled [m]
1	4	RADIANT REMI	2	65.7	0:11.43	1:12.58 [1]	0:58.96 [5]	0:47.53 [5]	0:36.06 [4]	0:24.40 [3]	0:12.58 [3]	1:12.58	0:36.06	
		Tahlia Fenlon		Overall	1000m	(0:13.62)	(0:11.43)	(0:11.47)	(0:11.66)	(0:11.82)	(0:12.58)			
2	19	FIRST PEOPLES	13	68.0	0:10.76	1:12.72 [2]	0:59.24 [3]	0:48.48 [1]	0:37.13 [1]	0:25.23 [1]	0:12.98 [1]	0.81L	0:37.13	-1
		Michael Cahill		1000m	1000m	(0:13.48)	(0:10.76)	(0:11.35)	(0:11.90)	(0:12.25)	(0:12.98)			
3	6	DON'T DISS AROUND	6	65.3	0:11.56	1:12.78 [3]	0:58.73 [9]	0:47.17 [9]	0:35.58 [8]	0:23.82 [8]	0:12.10 [5]	1.21L	0:35.58	+1
		Nathan Fazackerley		Overall	1000m	(0:14.05)	(0:11.56)	(0:11.59)	(0:11.76)	(0:11.72)	(0:12.10)			
4	10	CASROCK	5	66.1	0:11.13	1:13.00 [4]	0:59.59 [1]	0:48.46 [2]	0:37.19 [2]	0:25.44 [2]	0:13.21 [2]	2.49L	0:37.19	+2
		Cejay Graham		1000m	1000m	(0:13.41)	(0:11.13)	(0:11.27)	(0:11.75)	(0:12.23)	(0:13.21)			
5	8	HURTS SO GOOD	17	63.8	0:11.61	1:13.04 [5]	0:59.04 [8]	0:47.43 [8]	0:35.78 [9]	0:24.06 [9]	0:12.37 [4]	2.75L	0:35.78	+5
		Ryan Maloney		1000m	1000m	(0:14.00)	(0:11.61)	(0:11.65)	(0:11.72)	(0:11.69)	(0:12.37)			
6	3	PAIENBARA	7	64.1	0:11.38	1:13.39 [6]	0:59.03 [11]	0:47.28 [11]	0:35.90 [11]	0:24.12 [10]	0:12.28 [10]	4.77L	0:35.90	+1
		Samantha Collett		800m	800m	(0:14.36)	(0:11.75)	(0:11.38)	(0:11.78)	(0:11.84)	(0:12.28)			
7	12	KITRI	9	65.2	0:11.31	1:13.62 [7]	1:00.15 [2]	0:48.84 [3]	0:37.16 [3]	0:25.15 [4]	0:12.92 [6]	6.13L	0:37.16	+4
		Mark Du Plessis		1000m	1000m	(0:13.47)	(0:11.31)	(0:11.68)	(0:12.01)	(0:12.23)	(0:12.92)			
8	1	CHASING JACKLEY	1	64.9	0:11.50	1:13.71 [8]	0:59.82 [7]	0:48.32 [7]	0:36.76 [6]	0:24.93 [6]	0:12.73 [8]	6.68L	0:36.76	+0
		Jake Molloy		Overall	1000m	(0:13.89)	(0:11.50)	(0:11.56)	(0:11.83)	(0:12.20)	(0:12.73)			
9	2	CHILLIWACK	14	64.0	0:11.53	1:13.79 [9]	0:59.69 [10]	0:47.89 [10]	0:36.36 [10]	0:24.44 [11]	0:12.58 [11]	7.1L	0:36.36	+6
		Jake Bayliss		800m	800m	(0:14.10)	(0:11.80)	(0:11.53)	(0:11.92)	(0:11.86)	(0:12.58)			
10	11	HELIKEDEMPRETTY	3	65.6	0:11.44	1:13.88 [10]	1:00.35 [4]	0:48.91 [4]	0:37.21 [5]	0:25.23 [5]	0:12.99 [7]	7.63L	0:37.21	+8
		Noel Callow		Overall	1000m	(0:13.53)	(0:11.44)	(0:11.70)	(0:11.98)	(0:12.24)	(0:12.99)			

Scratched: Rephrase (#16), Eagle Hawk Star (#7), Script Writer (#5), Saddle Boy (#15), Fastling (#17), Hearsay (#14), I Am Takingthelot (#9), Alfa Lily (#18)

Report Created: Wed 24 April 2024 16:53 GMT+10 (Note: Timing is based on position data)

- [] Ranking at each section and finish
- -:--.- No data available at this section
- NA No data available

- SCN Saddle cloth number DNF Did not finish
- DNT Did not track

Page 1/13



Ipswich QLD Professional Race 9: SEVEN FAMILY RACEDAY 6 MAY BENCHMARK 65 Handicap -1200m 24 April 2024 - 16:39



Track Rating: Heavy 9, Weather: Fine, Rail Position: +6m

Section Field Times						Overall 1:12.58 (0:13.41)	1000m 0:59.17 (0:10.83)	800m 0:48.34 (0:11.35)	600m 0:36.99 (0:11.90)	400m 0:25.09 (0:12.25)	200m 0:12.84 (0:12.84)		Last 600m 0:36.99	
Rank T	tab i	Horse/Jockey	Barrier	Top Speed [km/h]	Fastest Section							Margin		Distance Travelled [m]
11	13 F	ROCKIN' ARTIE	4	64.4	0:11.54	1:13.98 [11]	1:00.16 [6]	0:48.62 [6]	0:36.93 [7]	0:25.10 [7]	0:12.90 [9]	8.26L	0:36.93	+3
	E	Bailey Wheeler		Overall	1000m	(0:13.82)	(0:11.54)	(0:11.69)	(0:11.83)	(0:12.20)	(0:12.90)			

Scratched: Rephrase (#16), Eagle Hawk Star (#7), Script Writer (#5), Saddle Boy (#15), Fastling (#17), Hearsay (#14), I Am Takingthelot (#9), Alfa Lily (#18)

Report Created: Wed 24 April 2024 16:53 GMT+10 (Note: Timing is based on position data)

- [] Ranking at each section and finish
- -:--- No data available at this section

NA No data available

SCN Saddle cloth number DNF Did not finish

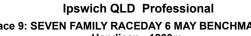
DNT Did not track



Page 2/13

Horse/Jockey Name
Final Rank
Fastest Section Time (Section)
Top Speed [km/h] (Section)
Race State

rse/Jockey Name	Radiant Remi
nal Rank	1
stest Section Time (Section)	0:11.43 (1000m)
p Speed [km/h] (Section)	65.7 (Overall)
ce State	Finished

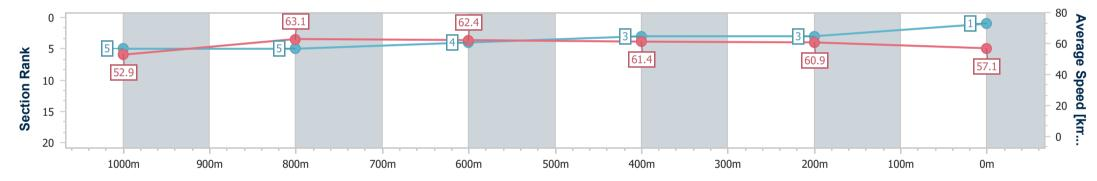


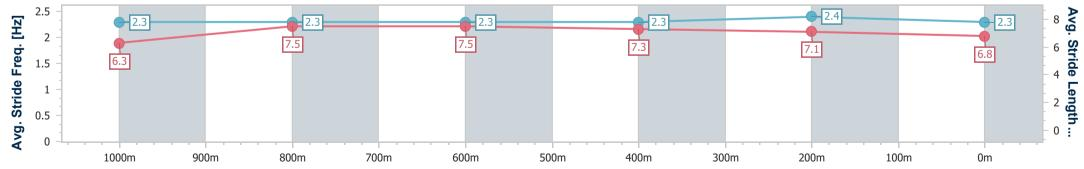
Race 9: SEVEN FAMILY RACEDAY 6 MAY BENCHMARK 65 Handicap - 1200m 24 April 2024 - 16:39



Track Rating: Heavy 9, Weather: Fine, Rail Position: +6m

Section	Overall	1000m	800m	600m	400m	200m			
Section Times	1:12.58 [1] (0:13.62)	0:58.96 [5] (0:11.43)	0:47.53 [5] (0:11.47)	0:36.06 [4] (0:11.66)	0:24.40 [3] (0:11.82)	0:12.58 [3] (0:12.58)			
Average Speed [km/h]	52.9	63.1	62.4	61.4	60.9	57.1			
Top Speed [km/h]	65.7	63.8	63.4	62.4	61.6	60.1			
Avg. Dist. to Rail [m]	2.3	0.2	0.9	1.2	1.0	2.4			
Avg. Stride Freq. [Hz]	2.3	2.3	2.3	2.3	2.4	2.3			
Avg. Stride Length [m]	6.3	7.5	7.5	7.3	7.1	6.8			





Report Created: Wed 24 April 2024 16:53 GMT+10

[] Ranking at each section and finish

-:--- No data available at this section

NA No data available



Page 3/13

'	

Horse/Jockey Name	First Peoples
Final Rank	2
Fastest Section Time (Section)	0:10.76 (1000m)
Top Speed [km/h] (Section)	68.0 (1000m)
Race State	Finished



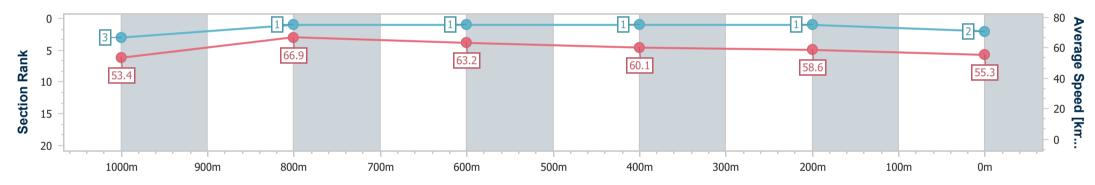


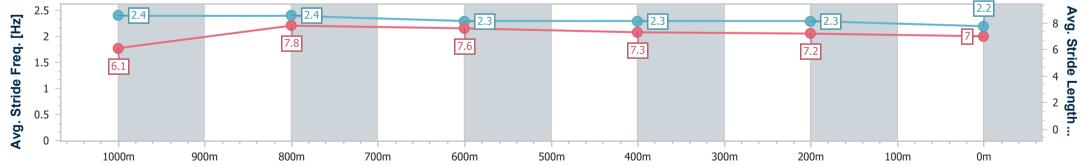
Page 4/13

Track Rating: Heavy 9, Weather: Fine, Rail Position: +6m

data processed by

Section	Overall	1000m	800m	600m	400m	200m				
Section Times	1:12.72 [2] (0:13.48)	0:59.24 [3] (0:10.76)	0:48.48 [1] (0:11.35)	0:37.13 [1] (0:11.90)	0:25.23 [1] (0:12.25)	0:12.98 [1] (0:12.98)				
Average Speed [km/h]	53.4	66.9	63.2	60.1	58.6	55.3				
Top Speed [km/h]	67.9	68.0	65.7	61.3	59.5	57.6				
Avg. Dist. to Rail [m]	8.3	1.3	1.1	1.3	1.1	0.5				
Avg. Stride Freq. [Hz]	2.4	2.4	2.3	2.3	2.3	2.2				
Avg. Stride Length [m]	6.1	7.8	7.6	7.3	7.2	7.0				





Report Created: Wed 24 April 2024 16:53 GMT+10

[] Ranking at each section and finish

-:--- No data available at this section

NA No data available

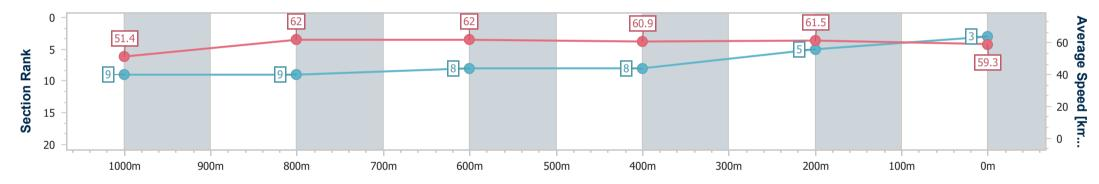
Horse/Jockey Name	Don't Diss Around
Final Rank	3
Fastest Section Time (Section)	0:11.56 (1000m)
Top Speed [km/h] (Section)	65.3 (Overall)
Race State	Finished

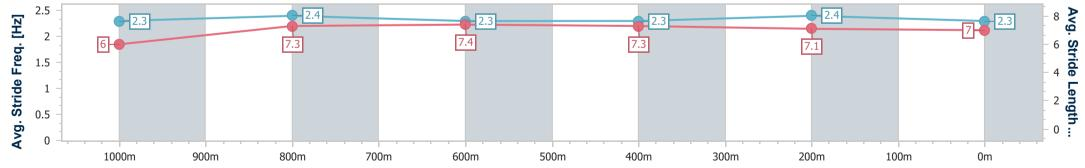




24 April 2024 - 16:39 Track Rating: Heavy 9, Weather: Fine, Rail Position: +6m

Section	Overall	1000m	800m	600m	400m	200m			
Section Times	1:12.78 [3] (0:14.05)	0:58.73 [9] (0:11.56)	0:47.17 [9] (0:11.59)	0:35.58 [8] (0:11.76)	0:23.82 [8] (0:11.72)	0:12.10 [5] (0:12.10)			
Average Speed [km/h]	51.4	62.0	62.0	60.9	61.5	59.3			
Top Speed [km/h]	65.3	63.5	63.2	62.0	63.4	62.3			
Avg. Dist. to Rail [m]	3.9	0.6	0.8	0.7	0.4	2.2			
Avg. Stride Freq. [Hz]	2.3	2.4	2.3	2.3	2.4	2.3			
Avg. Stride Length [m]	6.0	7.3	7.4	7.3	7.1	7.0			





Report Created: Wed 24 April 2024 16:53 GMT+10

[] Ranking at each section and finish

-:--- No data available at this section

NA No data available



Page 5/13

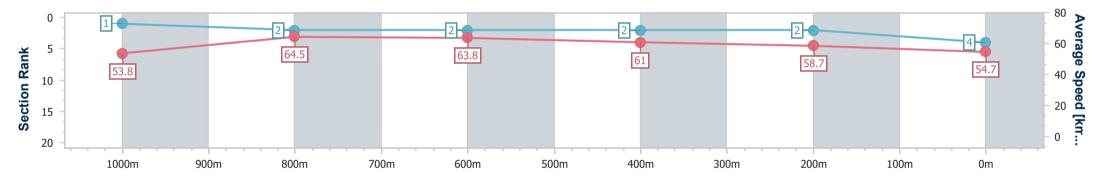
Horse/Jockey Name	Casrock
Final Rank	4
Fastest Section Time (Section)	0:11.13 (1000m)
Top Speed [km/h] (Section)	66.1 (1000m)
Race State	Finished

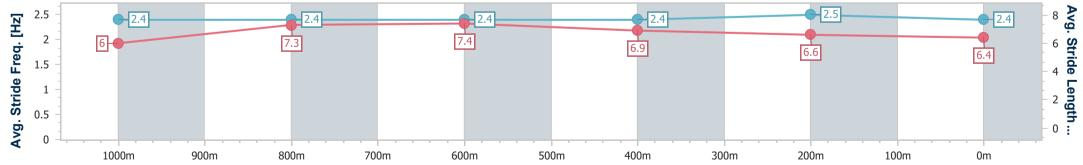




24 April 2024 - 16:39 Track Rating: Heavy 9, Weather: Fine, Rail Position: +6m

Section	Overall	1000m	800m	600m	400m	200m				
Section Times	1:13.00 [4] (0:13.41)	0:59.59 [1] (0:11.13)	0:48.46 [2] (0:11.27)	0:37.19 [2] (0:11.75)	0:25.44 [2] (0:12.23)	0:13.21 [2] (0:13.21)				
Average Speed [km/h]	53.8	64.5	63.8	61.0	58.7	54.7				
Top Speed [km/h]	64.1	66.1	64.9	61.9	60.0	57.3				
Avg. Dist. to Rail [m]	3.7	0.7	0.7	0.5	0.4	0.9				
Avg. Stride Freq. [Hz]	2.4	2.4	2.4	2.4	2.5	2.4				
Avg. Stride Length [m]	6.0	7.3	7.4	6.9	6.6	6.4				





Report Created: Wed 24 April 2024 16:53 GMT+10

[] Ranking at each section and finish

-:--- No data available at this section

NA No data available



Page 6/13

Horse/Jockey
Final Rank
Fastest Secti
Top Speed [k
Race State

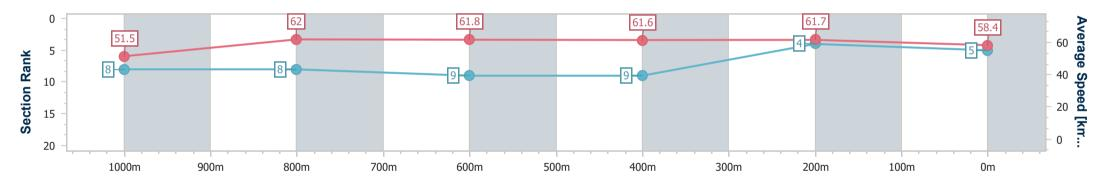
orse/Jockey Name	Hurts So Good
nal Rank	5
stest Section Time (Section)	0:11.61 (1000m)
op Speed [km/h] (Section)	63.8 (1000m)
ace State	Finished

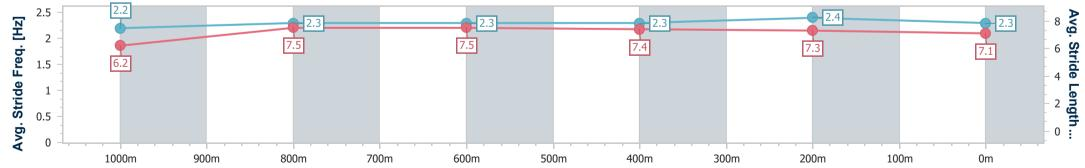




24 April 2024 - 16:39 Track Rating: Heavy 9, Weather: Fine, Rail Position: +6m

Section	Overall	1000m	800m	600m	400m	200m				
Section Times	1:13.04 [5] (0:14.00)	0:59.04 [8] (0:11.61)	0:47.43 [8] (0:11.65)	0:35.78 [9] (0:11.72)	0:24.06 [9] (0:11.69)	0:12.37 [4] (0:12.37)				
Average Speed [km/h]	51.5	62.0	61.8	61.6	61.7	58.4				
Top Speed [km/h]	63.1	63.8	63.5	62.6	62.8	60.4				
Avg. Dist. to Rail [m]	8.2	0.5	0.2	0.2	2.2	3.5				
Avg. Stride Freq. [Hz]	2.2	2.3	2.3	2.3	2.4	2.3				
Avg. Stride Length [m]	6.2	7.5	7.5	7.4	7.3	7.1				





Report Created: Wed 24 April 2024 16:53 GMT+10

[] Ranking at each section and finish

-:--- No data available at this section

NA No data available



Page 7/13

Horse/Jockey Name	Paienbara
Final Rank	6
Fastest Section Time (Section)	0:11.38 (800m)
Top Speed [km/h] (Section)	64.1 (800m)
Race State	Finished

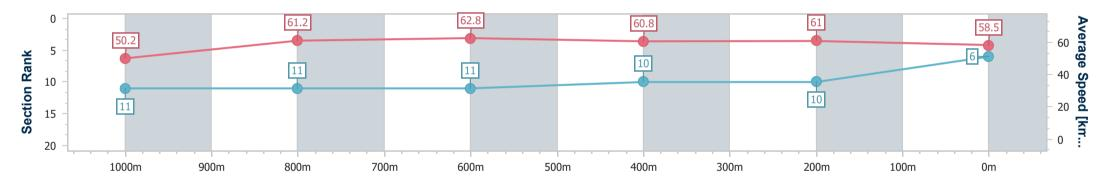


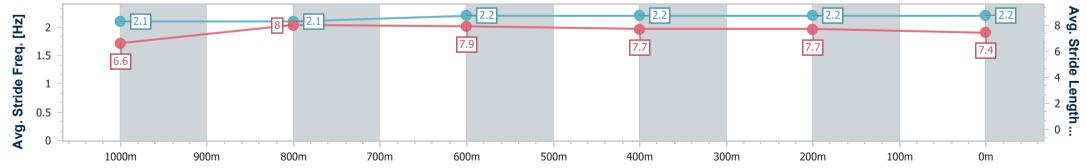
Ipswich QLD Professional Race 9: SEVEN FAMILY RACEDAY 6 MAY BENCHMARK 65 Handicap - 1200m 24 April 2024 - 16:39



Track Rating: Heavy 9, Weather: Fine, Rail Position: +6m

Section	Overall	1000m	800m	600m	400m	200m			
Section Times	1:13.39 [6] (0:14.36)	0:59.03 [11] (0:11.75)	0:47.28 [11] (0:11.38)	0:35.90 [11] (0:11.78)	0:24.12 [10] (0:11.84)	0:12.28 [10] (0:12.28)			
Average Speed [km/h]	50.2	61.2	62.8	60.8	61.0	58.5			
Top Speed [km/h]	64.0	63.8	64.1	61.5	61.2	61.0			
Avg. Dist. to Rail [m]	4.8	0.5	1.1	1.1	1.5	4.4			
Avg. Stride Freq. [Hz]	2.1	2.1	2.2	2.2	2.2	2.2			
Avg. Stride Length [m]	6.6	8.0	7.9	7.7	7.7	7.4			





Report Created: Wed 24 April 2024 16:53 GMT+10

[] Ranking at each section and finish

-:--- No data available at this section

NA No data available



Page 8/13

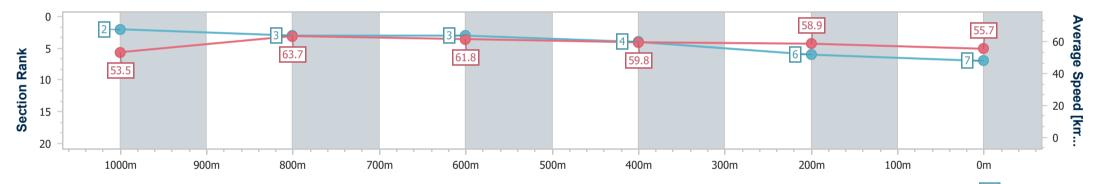
Horse/Jockey Name	Kitri
Final Rank	7
Fastest Section Time (Section)	0:11.31 (1000m)
Top Speed [km/h] (Section)	65.2 (1000m)
Race State	Finished

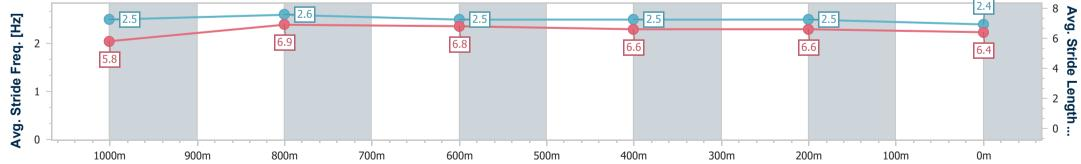




24 April 2024 - 16:39 Track Rating: Heavy 9, Weather: Fine, Rail Position: +6m

Section	Overall	1000m	800m	600m	400m	200m				
Section Times	1:13.62 [7] (0:13.47)	1:00.15 [2] (0:11.31)	0:48.84 [3] (0:11.68)	0:37.16 [3] (0:12.01)	0:25.15 [4] (0:12.23)	0:12.92 [6] (0:12.92)				
Average Speed [km/h]	53.5	63.7	61.8	59.8	58.9	55.7				
Top Speed [km/h]	63.9	65.2	63.1	60.6	59.6	58.5				
Avg. Dist. to Rail [m]	5.3	0.9	0.2	0.3	0.9	1.8				
Avg. Stride Freq. [Hz]	2.5	2.6	2.5	2.5	2.5	2.4				
Avg. Stride Length [m]	5.8	6.9	6.8	6.6	6.6	6.4				





Report Created: Wed 24 April 2024 16:53 GMT+10

[] Ranking at each section and finish

-:--- No data available at this section

NA No data available



Page 9/13

Но
Fir
Fa
То
Ra

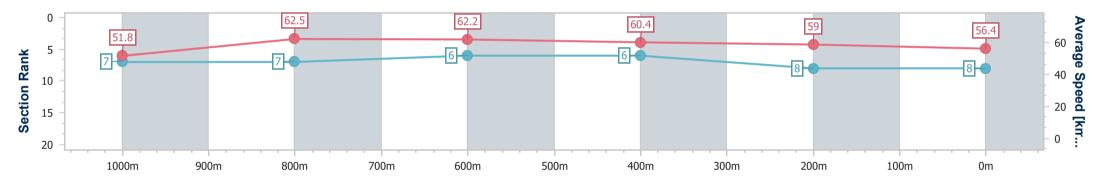
Horse/Jockey Name	Chasing Jackley
Final Rank	8
Fastest Section Time (Section)	0:11.50 (1000m)
Гор Speed [km/h] (Section)	64.9 (Overall)
Race State	Finished

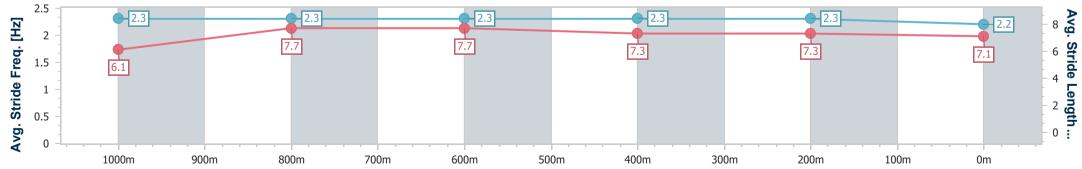




24 April 2024 - 16:39 Track Rating: Heavy 9, Weather: Fine, Rail Position: +6m

Section	Overall	1000m	800m	600m	400m	200m			
Section Times	1:13.71 [8] (0:13.89)	0:59.82 [7] (0:11.50)	0:48.32 [7] (0:11.56)	0:36.76 [6] (0:11.83)	0:24.93 [6] (0:12.20)	0:12.73 [8] (0:12.73)			
Average Speed [km/h]	51.8	62.5	62.2	60.4	59.0	56.4			
Top Speed [km/h]	64.9	64.6	63.3	61.1	60.3	58.2			
Avg. Dist. to Rail [m]	1.2	0.4	1.0	1.0	1.4	1.5			
Avg. Stride Freq. [Hz]	2.3	2.3	2.3	2.3	2.3	2.2			
Avg. Stride Length [m]	6.1	7.7	7.7	7.3	7.3	7.1			





Report Created: Wed 24 April 2024 16:53 GMT+10

[] Ranking at each section and finish

-:--- No data available at this section

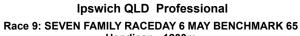
NA No data available



Page 10/13

1	

Horse/Jockey Name	Chilliwack
Final Rank	9
Fastest Section Time (Section)	0:11.53 (800m)
Top Speed [km/h] (Section)	64.0 (800m)
Race State	Finished

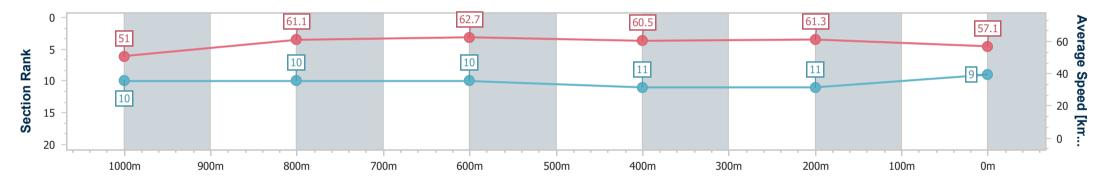


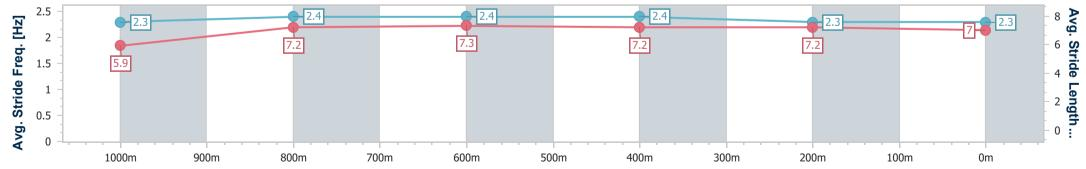
Handicap - 1200m 24 April 2024 - 16:39



Track Rating: Heavy 9, Weather: Fine, Rail Position: +6m

Section	Overall	1000m	800m	600m	400m	200m				
Section Times	1:13.79 [9] (0:14.10)	0:59.69 [10] (0:11.80)	0:47.89 [10] (0:11.53)	0:36.36 [10] (0:11.92)	0:24.44 [11] (0:11.86)	0:12.58 [11] (0:12.58)				
Average Speed [km/h]	51.0	61.1	62.7	60.5	61.3	57.1				
Top Speed [km/h]	63.9	63.8	64.0	61.1	61.3	60.6				
Avg. Dist. to Rail [m]	7.5	0.6	0.6	0.6	2.7	5.5				
Avg. Stride Freq. [Hz]	2.3	2.4	2.4	2.4	2.3	2.3				
Avg. Stride Length [m]	5.9	7.2	7.3	7.2	7.2	7.0				





Report Created: Wed 24 April 2024 16:53 GMT+10

Ranking at each section and finish []

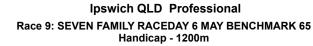
No data available at this section -0----

No data available NA



Page 11/13

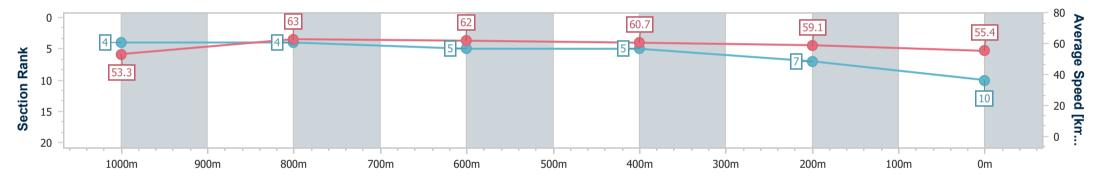
Horse/Jockey Name	Helikedempretty
Final Rank	10
Fastest Section Time (Section)	0:11.44 (1000m)
Top Speed [km/h] (Section)	65.6 (Overall)
Race State	Finished

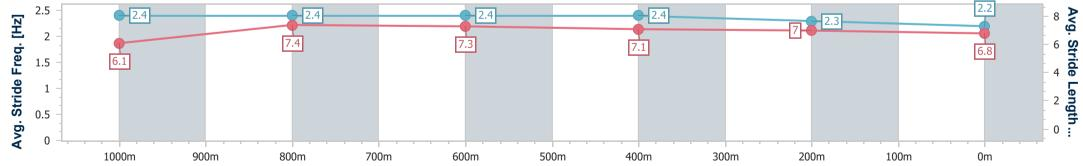




24 April 2024 - 16:39 Track Rating: Heavy 9, Weather: Fine, Rail Position: +6m

Section	Overall	1000m	800m	600m	400m	200m				
Section Times	1:13.88 [10] (0:13.53)	1:00.35 [4] (0:11.44)	0:48.91 [4] (0:11.70)	0:37.21 [5] (0:11.98)	0:25.23 [5] (0:12.24)	0:12.99 [7] (0:12.99)				
Average Speed [km/h]	53.3	63.0	62.0	60.7	59.1	55.4				
Top Speed [km/h]	65.6	63.0	62.9	62.0	60.9	57.7				
Avg. Dist. to Rail [m]	2.3	0.3	1.9	3.4	0.9	2.3				
Avg. Stride Freq. [Hz]	2.4	2.4	2.4	2.4	2.3	2.2				
Avg. Stride Length [m]	6.1	7.4	7.3	7.1	7.0	6.8				





Report Created: Wed 24 April 2024 16:53 GMT+10

[] Ranking at each section and finish

-:--- No data available at this section

NA No data available



Page 12/13

1	

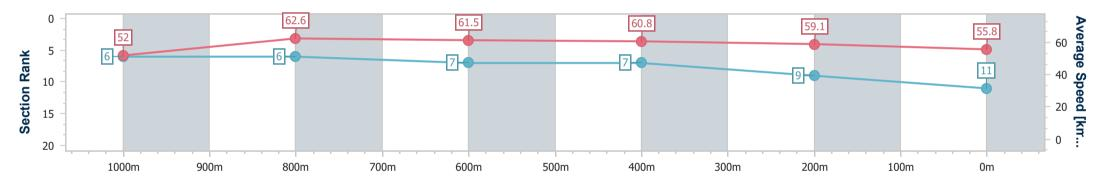
Horse/Jockey Name	Rockin' Artie
Final Rank	11
Fastest Section Time (Section)	0:11.54 (1000m)
Top Speed [km/h] (Section)	64.4 (Overall)
Race State	Finished

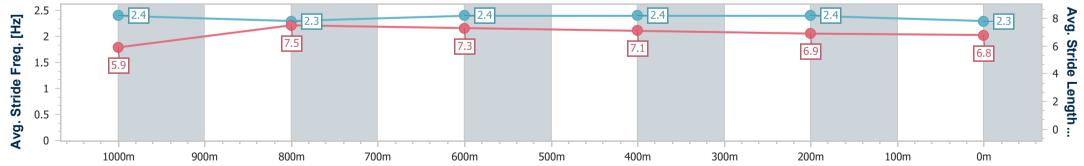




24 April 2024 - 16:39 Track Rating: Heavy 9, Weather: Fine, Rail Position: +6m

Section	Overall	1000m	800m	600m	400m	200m				
Section Times	1:13.98 [11] (0:13.82)	1:00.16 [6] (0:11.54)	0:48.62 [6] (0:11.69)	0:36.93 [7] (0:11.83)	0:25.10 [7] (0:12.20)	0:12.90 [9] (0:12.90)				
Average Speed [km/h]	52.0	62.6	61.5	60.8	59.1	55.8				
Top Speed [km/h]	64.4	63.6	62.9	62.0	61.1	58.4				
Avg. Dist. to Rail [m]	3.3	0.4	0.2	0.3	0.8	0.4				
Avg. Stride Freq. [Hz]	2.4	2.3	2.4	2.4	2.4	2.3				
Avg. Stride Length [m]	5.9	7.5	7.3	7.1	6.9	6.8				l





Report Created: Wed 24 April 2024 16:53 GMT+10

[] Ranking at each section and finish

-:--- No data available at this section

NA No data available



Page 13/13