

Sunshine Coast QLD Professional Race 5: MARTIN COLLINS AUSTRALIA QTIS Two-Year-Old Handicap -1000m 25 April 2024 - 15:48



Track Rating: Heavy 8, Weather: Fine, Rail Position: +4m

Section Field		s				Overall 0:59.33 (0:13.27)	800m 0:46.06 (0:11.20)	600m 0:34.86 (0:11.71)	400m 0:23.15 (0:11.10)	200m 0:12.05 (0:12.05)		Last 600m 0:34.86	
Rank	TAE	B Horse/Jockey	Barrier	Top Speed [km/h]	Fastest Section						Margin		Distance Travelled [m]
1	10	PARETO	15	66.7	0:11.10	0:59.33 [1]	0:46.06 [1]	0:34.86 [1]	0:23.15 [1]	0:12.05 [1]	0:59.33	0:34.86	
		Kyle Wilson-Taylor		800m	400m	(0:13.27)	(0:11.20)	(0:11.71)	(0:11.10)	(0:12.05)			
2	7	AQUAHOLIC	11	67.8	0:11.27	0:59.96 [2]	0:46.16 [4]	0:34.89 [4]	0:23.32 [4]	0:12.00 [3]	3.5L	0:34.89	+5
		Bailey Wheeler		Overall	800m	(0:13.80)	(0:11.27)	(0:11.57)	(0:11.32)	(0:12.00)			
3	4	CRYPTOSTAR	12	67.0	0:11.28	0:59.99 [3]	0:46.53 [2]	0:35.25 [2]	0:23.63 [2]	0:12.23 [2]	3.7L	0:35.25	+2
		James Orman		Overall	800m	(0:13.46)	(0:11.28)	(0:11.62)	(0:11.40)	(0:12.23)			
4	2	SAMBUCA	3	65.9	0:11.21	1:00.32 [4]	0:46.42 [5]	0:35.21 [5]	0:23.65 [5]	0:12.33 [4]	5.5L	0:35.21	+0
		Boris Thornton		800m	800m	(0:13.90)	(0:11.21)	(0:11.56)	(0:11.32)	(0:12.33)			
5	3	STEP ALONG	5	66.9	0:11.30	1:00.33 [5]	0:46.78 [3]	0:35.48 [3]	0:23.84 [3]	0:12.32 [5]	5.6L	0:35.48	+2
		Jim Byrne		Overall	800m	(0:13.55)	(0:11.30)	(0:11.64)	(0:11.52)	(0:12.32)			
6	9	MISHANI SUSPECT	13	65.7	0:11.19	1:00.36 [6]	0:46.42 [7]	0:35.23 [6]	0:23.69 [5]	0:12.23 [6]	5.8L	0:35.23	+6
		Vlad Duric		800m	800m	(0:13.94)	(0:11.19)	(0:11.54)	(0:11.46)	(0:12.23)			
7	5	EAGLE'S FIRE	16	67.3	0:11.23	1:00.39 [7]	0:46.13 [9]	0:34.90 [9]	0:23.48 [8]	0:12.15 [7]	6L	0:34.90	+5
		Mark Du Plessis		800m	800m	(0:14.26)	(0:11.23)	(0:11.42)	(0:11.33)	(0:12.15)			
8	14	SUN WORSHIPPER	4	65.6	0:11.26	1:00.98 [8]	0:47.06 [6]	0:35.80 [7]	0:24.10 [7]	0:12.57 [8]	9.3L	0:35.80	+5
		Olivia Kendal		800m	800m	(0:13.92)	(0:11.26)	(0:11.70)	(0:11.53)	(0:12.57)			
9	1	MISHANI FEARLESS	2	65.1	0:11.12	1:01.79 [9]	0:47.65 [8]	0:36.53 [8]	0:24.86 [9]	0:12.98 [9]	14.1L	0:36.53	+1
		Nikita Beriman		800m	800m	(0:14.14)	(0:11.12)	(0:11.67)	(0:11.88)	(0:12.98)			

Scratched: Calico Drifter (#17), Runaway Tycoon (#11), Bank Book (#15), Overfull (#6), Will It Snow (#13), Mine Kart Carnage (#8), Viale (#16), Steevee Wonderful (#12)

Report Created: Thu 25 April 2024 16:43 GMT+10 (Note: Timing is based on position data)

[] Ranking at each section and finish

-:--- No data available at this section

NA No data available

SCN Saddle cloth number

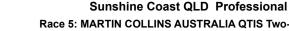
DNF Did not finish

DNT Did not track



Page 1/10

Pareto
1
0:11.10 (400m)
66.7 (800m)
Finished

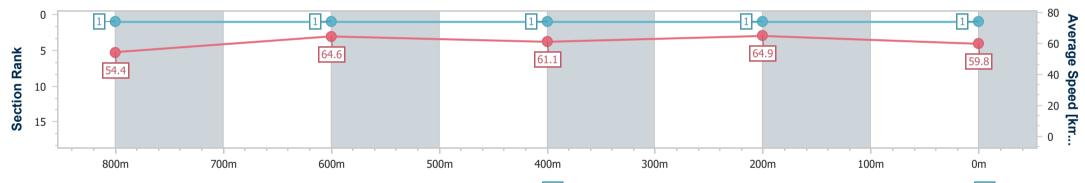


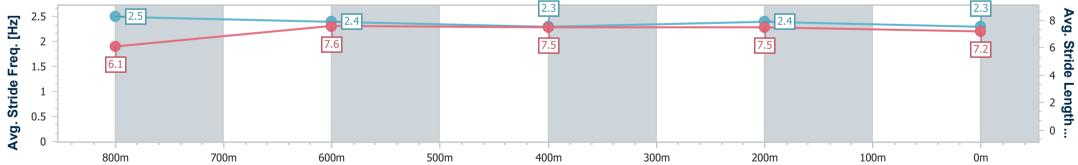
Race 5: MARTIN COLLINS AUSTRALIA QTIS Two-Year-Old Handicap - 1000m 25 April 2024 - 15:48



Track Rating: Heavy 8, Weather: Fine, Rail Position: +4m

Section	Overall	800m	600m	400m	200m			
Section Times	0:59.33 [1] (0:13.27)	0:46.06 [1] (0:11.20)	0:34.86 [1] (0:11.71)	0:23.15 [1] (0:11.10)	0:12.05 [1] (0:12.05)			
Average Speed [km/h]	54.4	64.6	61.1	64.9	59.8			
Top Speed [km/h]	66.3	66.7	62.3	65.7	64.6			
Avg. Dist. to Rail [m]	9.0	1.8	0.8	1.5	3.1			
Avg. Stride Freq. [Hz]	2.5	2.4	2.3	2.4	2.3			
Avg. Stride Length [m]	6.1	7.6	7.5	7.5	7.2			





Report Created: Thu 25 April 2024 16:43 GMT+10

[] Ranking at each section and finish

-:--- No data available at this section

NA No data available



Page 2/10

Aquaholic
2
0:11.27 (800m)
67.8 (Overall)
Finished



Sunshine Coast QLD Professional

Race 5: MARTIN COLLINS AUSTRALIA QTIS Two-Year-Old Handicap - 1000m 25 April 2024 - 15:48



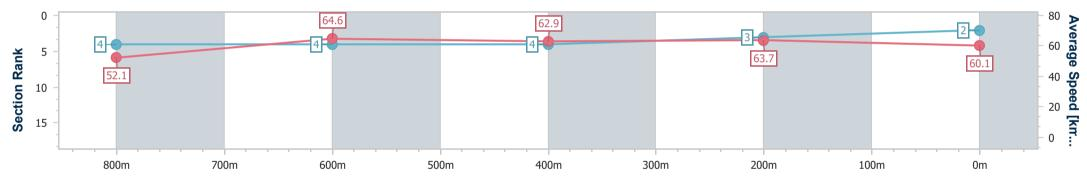
Page 3/10

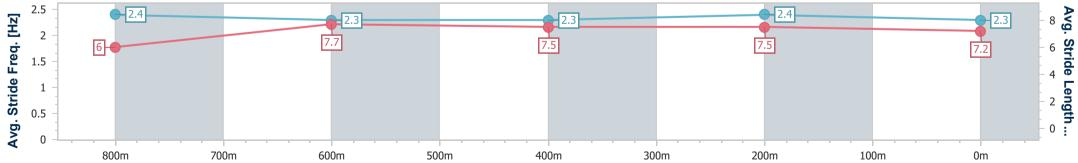
TRIPLESDATA

Track Rating: Heavy 8, Weather: Fine, Rail Position: +4m

data processed by

Section	Overall	800m	600m	400m	200m				
Section Times	0:59.96 [2] (0:13.80)	0:46.16 [4] (0:11.27)	0:34.89 [4] (0:11.57)	0:23.32 [4] (0:11.32)	0:12.00 [3] (0:12.00)				
Average Speed [km/h]	52.1	64.6	62.9	63.7	60.1				
Top Speed [km/h]	67.8	66.0	64.7	64.6	62.8				
Avg. Dist. to Rail [m]	7.5	3.6	1.8	5.4	6.5				
Avg. Stride Freq. [Hz]	2.4	2.3	2.3	2.4	2.3				
Avg. Stride Length [m]	6.0	7.7	7.5	7.5	7.2				





Report Created: Thu 25 April 2024 16:43 GMT+10

[] Ranking at each section and finish

-:--- No data available at this section

NA No data available

Т

Horse/Jockey Name	Cryptostar
Final Rank	3
Fastest Section Time (Section)	0:11.28 (800m)
Top Speed [km/h] (Section)	67.0 (Overall)
Race State	Finished



Sunshine Coast QLD Professional

Race 5: MARTIN COLLINS AUSTRALIA QTIS Two-Year-Old Handicap - 1000m 25 April 2024 - 15:48



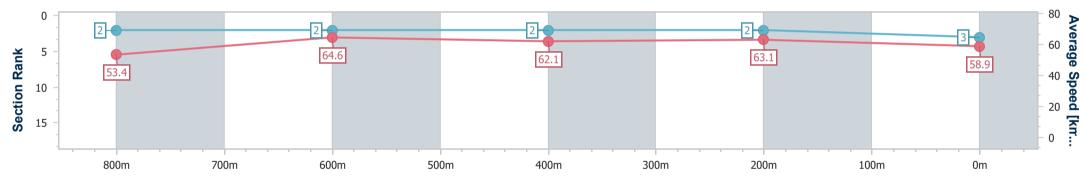
Page 4/10

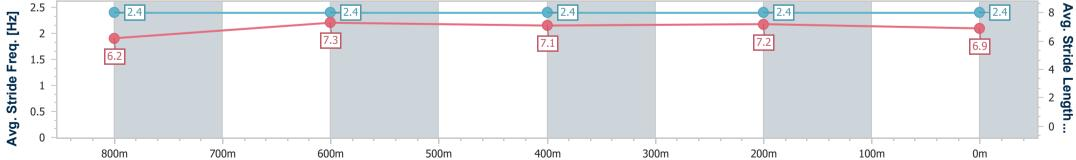
TRIPLESDATA

Track Rating: Heavy 8, Weather: Fine, Rail Position: +4m

data processed by

Section	Overall	800m	600m	400m	200m			
Section Times	0:59.99 [3] (0:13.46)	0:46.53 [2] (0:11.28)	0:35.25 [2] (0:11.62)	0:23.63 [2] (0:11.40)	0:12.23 [2] (0:12.23)			
Average Speed [km/h]	53.4	64.6	62.1	63.1	58.9			
Top Speed [km/h]	67.0	66.9	63.4	63.8	62.4			
Avg. Dist. to Rail [m]	7.8	3.0	0.5	3.8	5.2			
Avg. Stride Freq. [Hz]	2.4	2.4	2.4	2.4	2.4			
Avg. Stride Length [m]	6.2	7.3	7.1	7.2	6.9			





Report Created: Thu 25 April 2024 16:43 GMT+10

[] Ranking at each section and finish

-:--- No data available at this section

NA No data available

Horse/Jockey Name	Sambuca
Final Rank	4
Fastest Section Time (Section)	0:11.21 (800m)
Top Speed [km/h] (Section)	65.9 (800m)
Race State	Finished



Sunshine Coast QLD Professional Race 5: MARTIN COLLINS AUSTRALIA QTIS Two-Year-Old Handicap - 1000m 25 April 2024 - 15:48



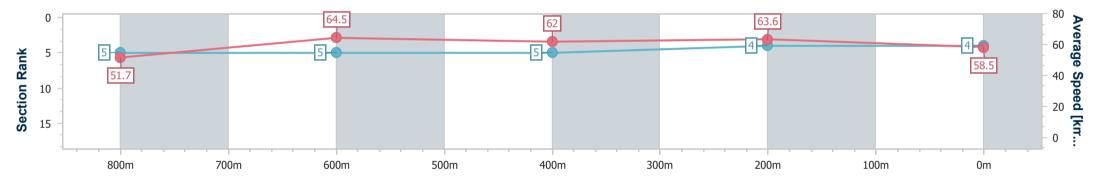
Page 5/10

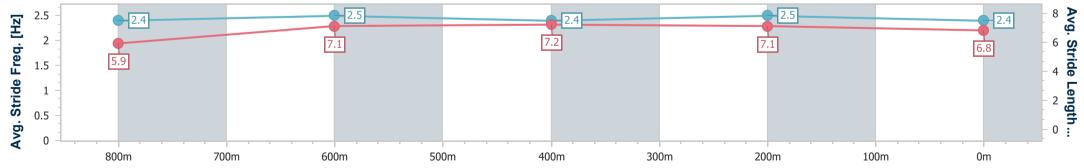
TRIPLESDATA

Track Rating: Heavy 8, Weather: Fine, Rail Position: +4m

data processed by

Section	Overall	800m	600m	400m	200m				
Section Times	1:00.32 [4] (0:13.90)	0:46.42 [5] (0:11.21)	0:35.21 [5] (0:11.56)	0:23.65 [5] (0:11.32)	0:12.33 [4] (0:12.33)				
Average Speed [km/h]	51.7	64.5	62.0	63.6	58.5				
Top Speed [km/h]	64.3	65.9	64.4	64.6	61.7				
Avg. Dist. to Rail [m]	4.3	1.3	0.4	2.2	3.3				
Avg. Stride Freq. [Hz]	2.4	2.5	2.4	2.5	2.4				
Avg. Stride Length [m]	5.9	7.1	7.2	7.1	6.8				





Report Created: Thu 25 April 2024 16:43 GMT+10

Ranking at each section and finish []

No data available at this section -0----

No data available NA

Т

Horse/Jockey Name Step Along	
otop / tong	
Final Rank 5	
Fastest Section Time (Section) 0:11.30 (800m)	
Top Speed [km/h] (Section) 66.9 (Overall)	
Race State Finished	



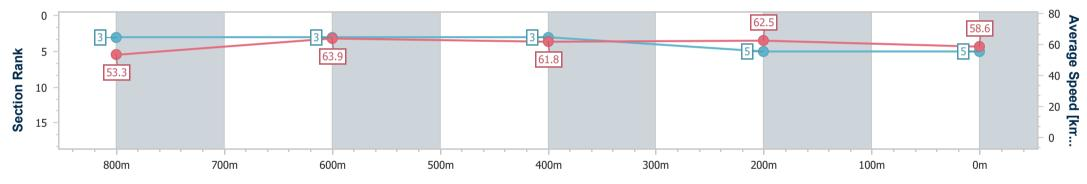
Sunshine Coast QLD Professional

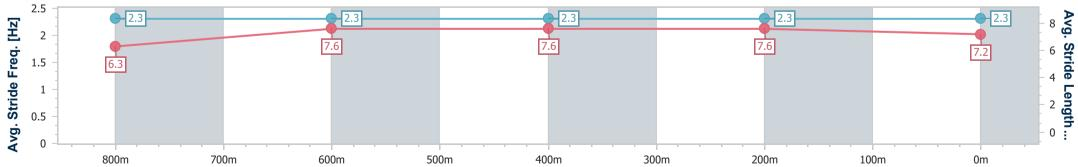
Race 5: MARTIN COLLINS AUSTRALIA QTIS Two-Year-Old Handicap - 1000m 25 April 2024 - 15:48



Track Rating: Heavy 8, Weather: Fine, Rail Position: +4m

Section	Overall	800m	600m	400m	200m				
Section Times	1:00.33 [5] (0:13.55)	0:46.78 [3] (0:11.30)	0:35.48 [3] (0:11.64)	0:23.84 [3] (0:11.52)	0:12.32 [5] (0:12.32)				
Average Speed [km/h]	53.3	63.9	61.8	62.5	58.6				
Top Speed [km/h]	66.9	66.9	62.9	63.2	60.8				
Avg. Dist. to Rail [m]	6.1	2.0	0.3	2.3	3.3				
Avg. Stride Freq. [Hz]	2.3	2.3	2.3	2.3	2.3				
Avg. Stride Length [m]	6.3	7.6	7.6	7.6	7.2				





Report Created: Thu 25 April 2024 16:43 GMT+10

[] Ranking at each section and finish

-:--- No data available at this section

NA No data available



Page 6/10

Horse/Jockey Name	Mishani Suspect
Final Rank	6
Fastest Section Time (Section)	0:11.19 (800m)
Top Speed [km/h] (Section)	65.7 (800m)
Race State	Finished



Sunshine Coast QLD Professional

Race 5: MARTIN COLLINS AUSTRALIA QTIS Two-Year-Old Handicap - 1000m 25 April 2024 - 15:48



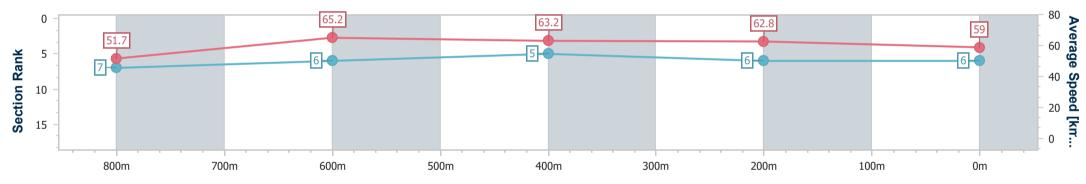
Page 7/10

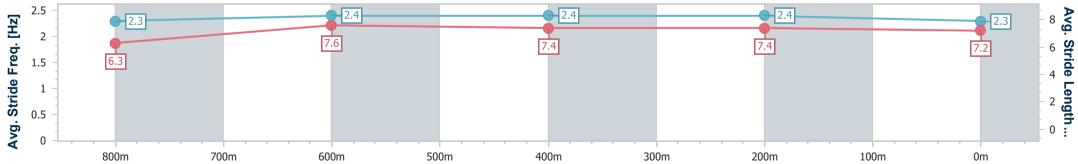
TRIPLESDATA

Track Rating: Heavy 8, Weather: Fine, Rail Position: +4m

data processed by

Section	Overall	800m	600m	400m	200m				
Section Times	1:00.36 [6] (0:13.94)	0:46.42 [7] (0:11.19)	0:35.23 [6] (0:11.54)	0:23.69 [5] (0:11.46)	0:12.23 [6] (0:12.23)				
Average Speed [km/h]	51.7	65.2	63.2	62.8	59.0				
Top Speed [km/h]	65.0	65.7	64.8	64.7	61.4				
Avg. Dist. to Rail [m]	7.9	3.2	2.8	6.5	8.1				
Avg. Stride Freq. [Hz]	2.3	2.4	2.4	2.4	2.3				
Avg. Stride Length [m]	6.3	7.6	7.4	7.4	7.2				





Report Created: Thu 25 April 2024 16:43 GMT+10

Ranking at each section and finish []

No data available at this section -0----

No data available NA

1	

Horse/Jockey Name	Eagle's Fire
Final Rank	7
Fastest Section Time (Section)	0:11.23 (800m)
Top Speed [km/h] (Section)	67.3 (800m)
Race State	Finished



Sunshine Coast QLD Professional Race 5: MARTIN COLLINS AUSTRALIA QTIS Two-Year-Old Handicap - 1000m 25 April 2024 - 15:48



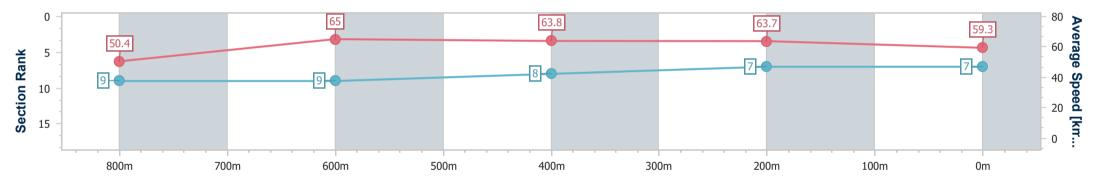
Page 8/10

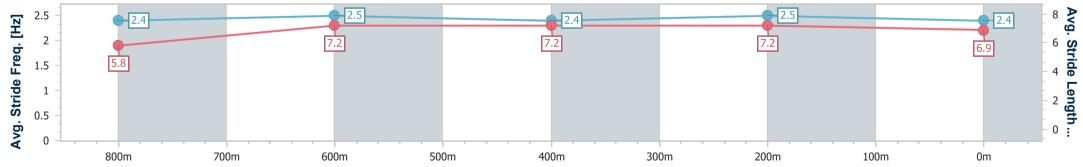
TRIPLESDATA

Track Rating: Heavy 8, Weather: Fine, Rail Position: +4m

data processed by

	Section	Overall	800m	600m	400m	200m
	Section Times	1:00.39 [7] (0:14.26)	0:46.13 [9] (0:11.23)	0:34.90 [9] (0:11.42)	0:23.48 [8] (0:11.33)	0:12.15 [7] (0:12.15)
A	verage Speed [km/h]	50.4	65.0	63.8	63.7	59.3
	Top Speed [km/h]	63.3	67.3	65.1	64.7	61.3
	Avg. Dist. to Rail [m]	9.7	3.2	2.3	8.5	8.8
A	vg. Stride Freq. [Hz]	2.4	2.5	2.4	2.5	2.4
A	vg. Stride Length [m]	5.8	7.2	7.2	7.2	6.9





Report Created: Thu 25 April 2024 16:43 GMT+10

[] Ranking at each section and finish

-:--- No data available at this section

NA No data available

Horse/Jockey Name	Sun Worshipper
Final Rank	8
Fastest Section Time (Section)	0:11.26 (800m)
Top Speed [km/h] (Section)	65.6 (800m)
Race State	Finished



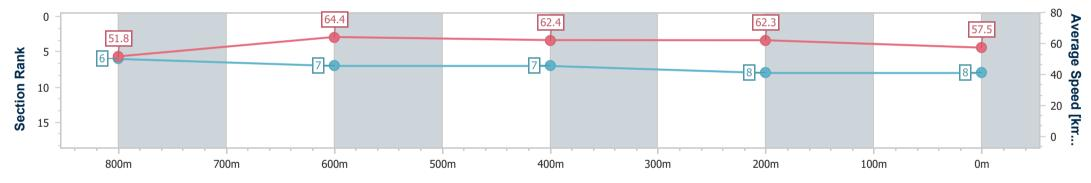
Sunshine Coast QLD Professional

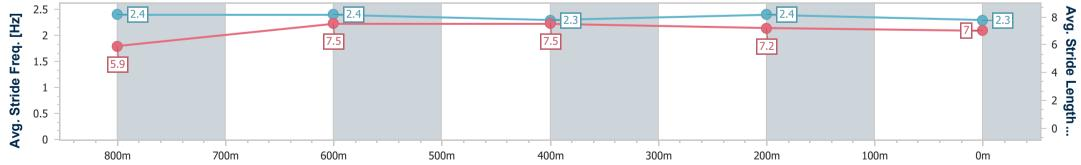
Race 5: MARTIN COLLINS AUSTRALIA QTIS Two-Year-Old Handicap - 1000m 25 April 2024 - 15:48



Track Rating: Heavy 8, Weather: Fine, Rail Position: +4m

Section	Overall	800m	600m	400m	200m				
Section Times	1:00.98 [8] (0:13.92)	0:47.06 [6] (0:11.26)	0:35.80 [7] (0:11.70)	0:24.10 [7] (0:11.53)	0:12.57 [8] (0:12.57)				
Average Speed [km/h]	51.8	64.4	62.4	62.3	57.5				
Top Speed [km/h]	64.1	65.6	63.5	63.6	60.4				
Avg. Dist. to Rail [m]	4.1	1.8	2.5	7.2	7.7				
Avg. Stride Freq. [Hz]	2.4	2.4	2.3	2.4	2.3				
Avg. Stride Length [m]	5.9	7.5	7.5	7.2	7.0				





Report Created: Thu 25 April 2024 16:43 GMT+10

Ranking at each section and finish []

No data available at this section -0----

NA No data available



Page 9/10

Horse/Jockey Name	Mishani Fearless					
Final Rank	9					
Fastest Section Time (Section)	0:11.12 (800m)					
Top Speed [km/h] (Section)	65.1 (800m)					
Race State	Finished					



Sunshine Coast QLD Professional

Race 5: MARTIN COLLINS AUSTRALIA QTIS Two-Year-Old Handicap - 1000m 25 April 2024 - 15:48



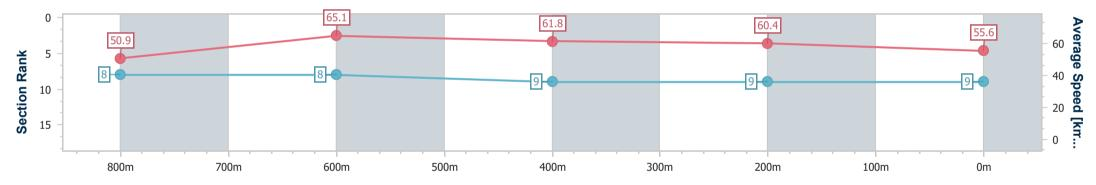
Page 10/10

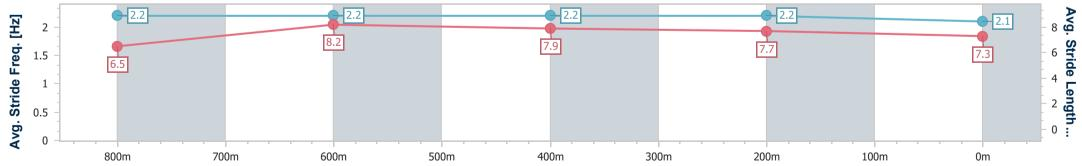
TRIPLESDATA

Track Rating: Heavy 8, Weather: Fine, Rail Position: +4m

data processed by

Section	Overall	800m	600m	400m	200m				
Section Times	1:01.79 [9] (0:14.14)	0:47.65 [8] (0:11.12)	0:36.53 [8] (0:11.67)	0:24.86 [9] (0:11.88)	0:12.98 [9] (0:12.98)				
Average Speed [km/h]	50.9	65.1	61.8	60.4	55.6				
Top Speed [km/h]	64.1	65.1	64.1	61.6	59.0				
Avg. Dist. to Rail [m]	3.0	1.4	0.2	2.4	5.0				
Avg. Stride Freq. [Hz]	2.2	2.2	2.2	2.2	2.1				
Avg. Stride Length [m]	6.5	8.2	7.9	7.7	7.3				





Report Created: Thu 25 April 2024 16:43 GMT+10

Ranking at each section and finish []

No data available at this section -0----

No data available NA